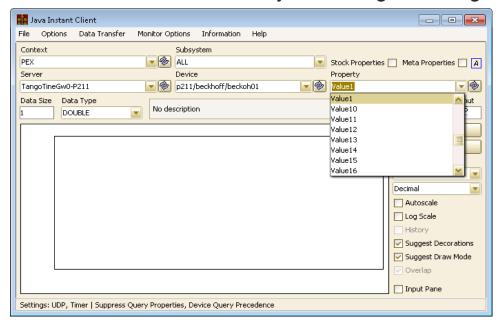
# TINE Combobulator

A configurable middle layer ...

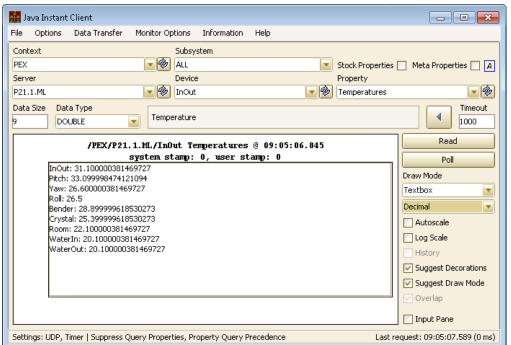
#### The problem

- due to whatever reasons (topology, established conventions, mindset, ...):
  - the exported property and device set and data are sub-optimal for systematic use
  - Need a middle layer to straighten things out



Request:
Archive 'Value1' ->
'Value10' as some set
of keywords ...

- But :
  - Property names not very descriptive
  - most of values to be archived describe a multi-channel array
    - Avoid entering N almost identical keywords in the archiver when 1 will do !
       (and the archive requester wanted this anyway!)

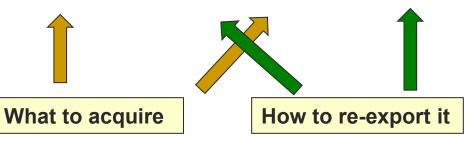


Easier to deal with in the archiver and other clients ...

Combulator reads a config database and does this!

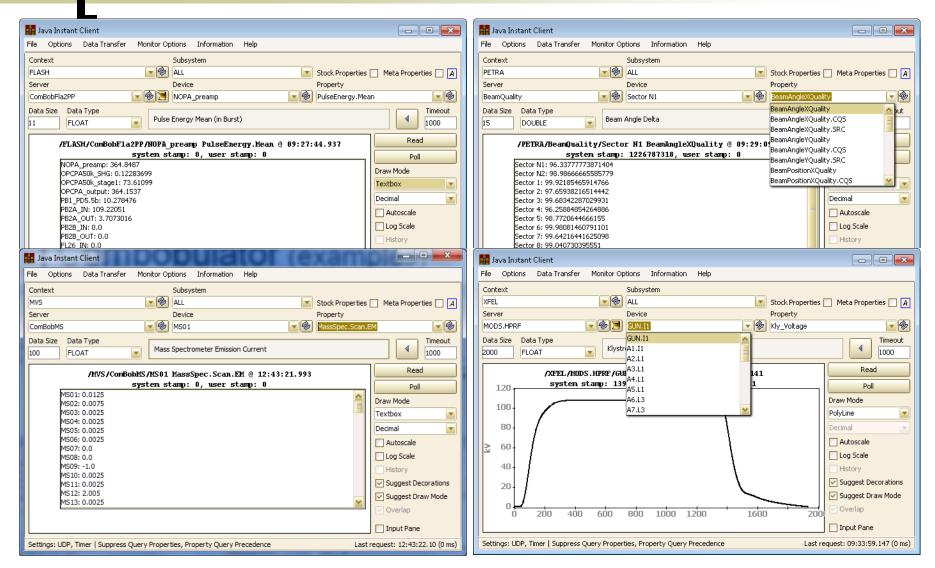
(sometimes a single .csv file)

SERVER	PROPERTY	PROPERTY_ALIAS	DEVICE	DEVICE_ALIAS	FORMAT	CAPACITY	DESCRIPTION	SHIFT	SCALE	INTERVAL
/PEX/TangoTineGw0-P211	Value1	Temperatures	p211/beckhoff/beckoh01	InOut	double	1	[0:100 'C]Temperature	0	1	1000
/PEX/TangoTineGw0-P211	Value2	Temperatures	p211/beckhoff/beckoh01	Pitch	double	1	[0:100 'C]Temperature	0	1	1000
/PEX/TangoTineGw0-P211	Value3	Temperatures	p211/beckhoff/beckoh01	Yaw	double	1	[0:100 'C]Temperature	0	1	1000
/PEX/TangoTineGw0-P211	Value4	Temperatures	p211/beckhoff/beckoh01	Roll	double	1	[0:100 'C]Temperature	0	1	1000
/PEX/TangoTineGw0-P211	Value5	Temperatures	p211/beckhoff/beckoh01	Bender	double	1	[0:100 'C]Temperature	0	1	1000
/PEX/TangoTineGw0-P211	Value7	Temperatures	p211/beckhoff/beckoh01	Crystal	double	1	[0:100 'C]Temperature	0	1	1000
/PEX/TangoTineGw0-P211	∨alue8	Temperatures	p211/beckhoff/beckoh01	Room	double	1	[0:100 'C]Temperature	0	1	1000
/PEX/TangoTineGw0-P211	Value9	Temperatures	p211/beckhoff/beckoh01	WaterIn	double	1	[0:100 'C]Temperature	0	1	1000
/PEX/TangoTineGw0-P211	Value10	Temperatures	p211/beckhoff/beckoh01	WaterOut	double	1	[0:100 'C]Temperature	0	1	1000
/PEX/TangoTineGw0-P211	Value13	Flow	p211/beckhoff/beckoh01	Water	double	1	[0:100 l/s]Water Flow	0	1	1000

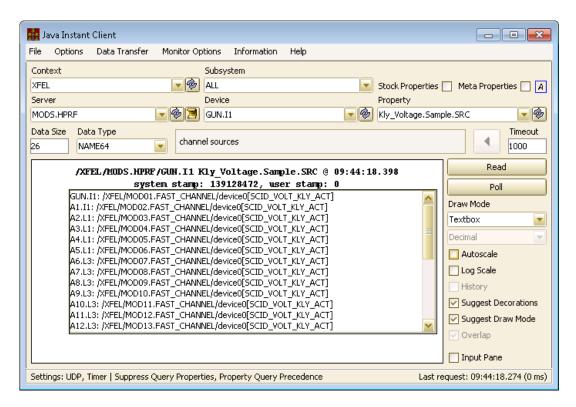


- A pre-built server!
- Another TINE tool (like the Repeater)
  - but as yet:
    - no config database manager
    - no documentation per se (but that is easily remedied)
  - Not limited to MCA combobulation!
  - Can also repeat/forward commands!
- > 20 combobulators now in service ...

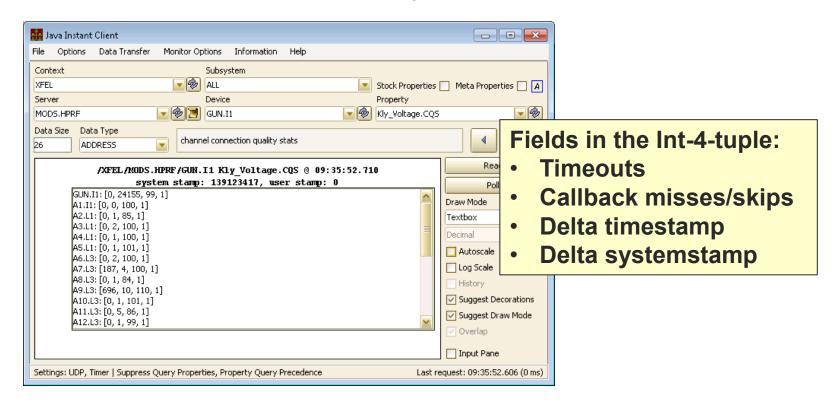
## Combobulator (examples)



Source information :



Connection Quality statistics :



## Combobulator.csv (example)

SERVER	PROPERTY	DEVICE	DEVICE_ALIAS	DESCRIPTION	FORMAT	CAPACITY	OPTIONS			
/XFEL/MOD01.DUMMIES	Mod-Dummies.csv	device0	GUN.I1	Mod for Kryo	single	30				
/XFEL/MOD02.DUMMIES	Mod-Dummies.csv	deviceu	2.1.11	C				:_4 1		
/XFEL/MOD03.DUMMIES	Mod-Dummies.csv	device0	A2.L1	Can su	upply a	prope	rty i	IST!		
/xfel/mod04.dummies	Mod-Dummies.csv	device0	A3.L1	IVIOG TOF KTYO	single	30				
/xfel/mod05.dummies	Mod-Dummies.csv	device0	A4.L1	Mod for Kryo	single	30				
/xfel/mod06.dummies	Mod-Dummies.csv	device0	A5.L1	Mod for Kryo	single	30				
/xfel/mod07.dummies	Mod-Dummies.csv	device0	A6.L3	Mod for Kryo	single	30				
/xfel/mod08.dummies	Mod-Dummies.csv	device0	A7.L3	Mod for Kryo	single	30				
/xfel/mod09.dummies	Mod-Dummies.csv	device0	A8.L3	Mod for Kryo	single	30				
/XFEL/MOD10.DUMMIES	Mod-Dummies.csv	device0	A9.L3	Mod for Kryo	single	30				
/XFEL/MOD11.DUMMIES	Mod-Dummies.csv	device0	A10.L3	Mod for Kryo	single	30				
/XFEL/MOD12.DUMMIES	Mod-Dummies.csv	device0	A11.L3	Mod for Kryo	single	30				
/XFEL/MOD13.DUMMIES	Mod-Dummies.csv	device0	A12.L3	Mod for Kryo	single	30				
/XFEL/MOD14.DUMMIES	Mod-Dummies.csv	device0	A13.L3	Mod for Kryo	single					
/xfel/mod15.dummies	Mod-Dummies.csv	device0	A14.L3	Mod for Kryo	single S	PECTE	MIIS	arra	ay type	
/XFEL/MOD16.DUMMIES	Mod-Dummies.csv	device0	A15.L3	Mod for Kryo	single				y typo	
/xfel/mod17.dummies	Mod-Dummies.csv	device0	A16.L3	Mod for Kryo	single =	> not a	n M	CA		
/xfel/mod18.dummies	Mod-Dummies.csv	device0	A17.L3	Mod for Kryo						
/xfel/mod19.dummies	Mod-Dummies.csv	device0	A18.L3	Mod for Kryo	single	<b>⊿</b> 30				
/xfel/mod20.dummies	Mod-Dummies.csv	device0	A19.L3	Mod for Kryo	single	30				
/xfel/mod21.dummies	Mod-Dummies.csv	device0	A20.L3	Mod for Kryo	single	30				
/xfel/mod22.dummies	Mod-Dummies.csv	device0	A21.L3	Mod for Kryo	single	30		S	pecific	
/xfel/mod23.dummies	Mod-Dummies.csv	device0	A22.L3	Mod for Kryo	single	30			-	
/xfel/mod24.dummies	Mod-Dummies.csv	device0	A23.L3	Mod for Kryo	single	30		O	ptions	
/xfel/mod25.dummies	Mod-Dummies.csv	device0	A24.L3	Mod for Kryo	single	30			P 1. 0 1. 0	
/xfel/mod26.dummies	Mod-Dummies.csv	device0	A25.L3	Mod for Kryo	single	30				
/XFEL/MOD01.FAST_CHANNEL	Mod-Fast Channel Tr	device0	GUN.I1	Mod for Kryo	single.SPECTRUI	VI 2000 9	CHEDULE	МОМОТ	ONIC	
/XFEL/MOD02.FAST_CHANNEL	Mod-Fast Channel Tr	device0	A1.I1	Mod for Kryo	single.SPECTRUI	VI 2000 9	CHEDULE	ULE MONOTONIC		
/XFEL/MOD03.FAST_CHANNEL	Mod-Fast Channel Tr	device0	A2.L1	Mod for Kryo	single.SPECTRUI	VI 2000 9	2000 SCHEDULE MONOTONIC			
/XFEL/MOD04.FAST_CHANNEL	Mod FostChappalTr	dovice0	A3.L1	Mod for Vryo	single.SPECTRUI	4 2000 0	100 SCHEDULE MONOTONIC			

Demo ...

